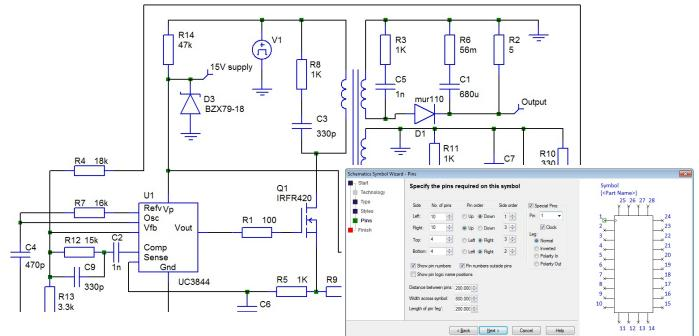


Pulsonix Schematic Capture



Create Clear and Concise Schematics

Create clear and concise schematic drawings in this easy-to-use design environment. No tedious menus or commands to navigate with modeless operation and intuitive fast usage.

Electrical Rules Checking

Electrical rules checking (ERC) both Online as you design and as an interactive batch mode are readily available to ensure your connective design rules are adhered to at all times during the circuit creation. All ERC violations are instantly notified to you so you can take corrective action.

<undefined> <undefined> {Block Port}</undefined></undefined>	Bi-Dire Ground			
Bi-Directional	Input {	Block Port}		
Ground	Open (Collector		
Input	Open E	Emitter		
Input {Block Port}	Output			
Open Collector	Power			
Open Emitter	Electrical Rules Check			l
Or-Tieable	Pin Type Rules	Infinished Connections	Coloridad Branc	0 - Different Net
Output	Mark Warnings	Unlabelled Nets	 Coincident Items On Different Net Split Nets 	
Output {Block Port}	Busses	 □ Unlabelled Net Pages ☑ If Not Linked By Doc ☑ Bridged 2-Pin Components ☑ Pins Not On A Net 		inked By Doc Symbol
Passive	✓ <u>H</u> ierarchy			et
Pcb Connect	🕼 Unfinished Nets	📝 Unmatched Page Links	🔲 Net Pins With No	Connection
Power			Validate Attribute	\$
Terminator		Select <u>All</u> De	select All	
Tri-State	Acceptance Rule Set	Error Markers C	lutput	Source
	Load	Clear Locked	Generate <u>R</u> eport	Design
er configurable ERC Rules - ntial for right first time design	Save	Clear All Errors	Report Rules <u>N</u> ot Checked	Selection

The graphical Symbol Wizard enables you to quickly create new Symbols

Flat Sheet and Multi-level Hierarchical Design

Pulsonix provides 'top down' design: breaking blocks into functional elements allowing you to define the detail of each element, and bottom-up' design: facilitating the re-use of commonly used circuit elements using pre-defined blocks to build a solution. Instant Cross Probing

Cross probe bi-directionally between your Schematic and PCB designs. Click on the component or connection in the Schematic and see the corresponding component instantly highlighted in the PCB, or click on a footprint or track in PCB and see it highlighted in the Schematic.

Sketch Connections

Interactive Schematic Routing enables you to guide the routing path for electrical connections within your schematic design. With point-to-point routing and 'sketch' path mode, schematic connection routing has never been so easy and fast.

Forwards and Backwards Design Annotation

Send design changes and ECO's to the PCB or make changes in the PCB and back-annotate them to the Schematic however your design process dictates.

www.pulsonix.com



Intelligent Busses

Intelligent buses can be added to your design in one movement. 'Open' and 'Closed' busses are flexible and powerful. Bus nets can be drawn with connective nets to lower-level hierarchy or left named for full implied (invisible) connectivity.

Intelligent PDF Export

Export your designs to an intelligent PDF file. Drawings and design can be interrogated using the PDF file without the need to send the actual design file or load Pulsonix. Every design item can be queried and critical properties displayed.

Multiple Netlist Export

Export netlists from Pulsonix to other industry standard vendor formats such as ViewLogic, EDIF, OrCAD etc. Use the Pulsonix Schematic design editor as your choice for quick and reliable circuit capture.

Schematic Symbol Wizard

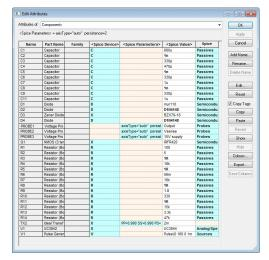
Takes you through creation of the symbol in a step-by-step sequence to easily produce regular symbols. The pin sizes, positions and numbering is selected to make symbol creation so simple and error free.

Design Variants

Define any number of Part and Assembly variants in your Schematic design and automatically transfer these through to the PCB.

Attribute Editor

The attribute editor enables editing of properties and critical information in the design using the powerful spreadsheet style editor. Quickly Copy/Paste attributes and parameters into the cells for components, nets and pins.



View and edit all design attributes in the spreadsheet style editor

Import Filters

Pulsonix boasts the industry's largest range of import filters Tried and tested, these are high-quality reliable import filters that have been proven time and time again. Import filters are available for: Altium, Protel, Accel, P-CAD, CadStar, Visula PCB, PADS, DxDesigner, ViewLogic, Eagle, Integra, OrCAD, Cadence Allegro, Zuken CR5000, Zuken System Designer, Ultiboard, Easy-PC, DesignSpark, PCB Artist plus more.

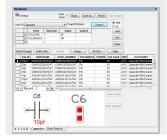
Spice Simulation

The integrated Spice Simulator interface enables concepts and designs to be tried and tested at the very earliest stages of the design process.

Connect to industry standard Spice simulator engines such as LTSpice. Use the same library to drive Spice as you use for your SCM and PCB designs, all in one environment.

Database Connection

Add components from your corporate Parts database directly to your design using the Database Connection option.



Pulsonix Schematic Capture Summary:

- Integrated Schematics and PCB
- True instanced Schematic hierarchy
- Fast menu-less operation
- Single-shot printing & plotting
- Export netlist to other PCB systems
- Intelligent Busses
- Instant cross probing
- Forwards & backwards annotation
- Customisable drawing & title blocks
- Define constraint rules at Schematic stage
- Schematic symbol wizard

Pulsonix is our new ECAD standard tool for Schematics, simulation and PCB design. It has been chosen for its modern easy-to-use interface and its perfect price/performance ratio.
 O. Hollinger, Carl Zeiss AG.

Pulsonix

20 Miller Court, Severn Drive, Tewkesbury, Glos, GL20 8DN, UK Tel: +44 (0) 1684 296 551 Email: sales@pulsonix.com Web: www.pulsonix.com Copyright (C) WestDev Ltd 2023.All rights reserved. E&OE.All trademarks acknowledged to their rightful owners